



## 2019 ART Clinical Guidelines

for the Management of HIV in Adults, Pregnancy, Adolescents, Children, Infants and Neonates

Published: October 2019 Updated: March 2020

Republic of South Africa National Department of Health







Foreword	1
Overview	2
The Goals of ART	2
ART Eligibility	3
Medical Indications to Defer ART	3
ART Initiation	4
Baseline Clinical Evaluation for Adults and Adolescents, Pregnant Women, and Children < 10 years	4
Baseline Laboratory Evaluation for Adults and Adolescents, Pregnant Women, and Children	6
Indications for Starting and Stopping Cotrimoxazole Preventive Therapy (CPT)	7
TB Preventive Therapy	7
Dolutegravir	8
First-Line ART Regimens in Adults, Adolescents, Pregnant Women, Children, Infants, and Neonates	10
Re-initiating ART in Clients who have Interrupted Treatment	11
Dual Treatment of HIV and Active TB in Neonates, Infants, Children, Adolescents and Adults	12
Managing the Client on ART	13
Switching Stable Clients on ART Between First-Line Regimens	13
Monitoring on ART	15
Management of Viral Load Results in Infants, Children, Adolescents and Adults	16
Second-Line (2L) and Third-Line (3L) ART Regimens	17
Second-line ART Regimens for Adults with Confirmed Virological Failure	17
Second and Third-line ART Regimens for Children and Adolescents with Confirmed Virological Failure	17
Annexures	18
Protocol for initiation of ART in HIV-infected neonates ≥ 2.5 kg at birth	18
ARV Drug Dosing Chart for Children from birth - 28 days of age with birth weight ≥ 2.5 kg	19
Antiretroviral Drug Dosing Chart for Children (2019)	20
Other Resources and Important Information	22
Abbreviations	23

The March 2020 version of the guideline includes the following updates:

- The CD4 count threshold for TPT eligibility in pregnancy has been amended from 100 cells/μL to 350 cells/μL aligned with EML and PMTCT guideline (affects page 7)
- 2. All clients with a positive CrAg test should be referred for a lumbar puncture
  - aligned with EML (affects pages 4 and 6)
- 3. Removal of resistance testing for adults and adolescents failing a first-line DTG-based regimen
  - based on assessment of current resources (affects page 17)

### **Foreword**



South Africa is committed to attaining the UNAIDS 909090 targets to control the HIV epidemic through quality comprehensive health services and use of highly effective antiretroviral treatment (ART). The principal goal of ART is to attain and maintain viral suppression, which will decrease morbidity and mortality from HIV as well as improve the quality of life for clients living with HIV.

The 2019 HIV clinical guidelines have been revised to include a new formulation of the fixed dose combination (FDC) of Tenofovir (TDF) 300 mg + Lamivudine (3TC) 300 mg + Dolutegravir (DTG) 50 mg (TLD) for all eligible adults, adolescents and children over the age of 10 years and weighing 35 kg or more. This document intends to serve as a quick reference guide and job aid for healthcare workers. It intends to:

- Provide guidance on initiating naïve clients on DTG-containing regimens
- •Provide guidance on switching existing clients on ART to DTG-containing regimens
- Highlight critical areas for the provision of integrated ART, TB and family planning services
- Provide guidance on second and third line regimens in the era of DTG.

The advantages of DTG is that it has a high genetic barrier to resistance, minimal side effects and drug interactions, and provides rapid viral suppression. It is well tolerated by patients and expected to contribute positively to adherence and retention on ART.

Implementation of these guidelines will increase access to ART services, advance South Africa's ability to control the epidemic and help to achieve the 2030 SDG goals.

I would like to thank all the internal and external stakeholders who actively contributed to the development of these guidelines.

It is our sincere wish that clinicians at all health care facilities across the board will use these guidelines to offer quality, comprehensive services to the public.

Dr Ánban Pillay

Acting Director General: Health



This ART Clinical Guideline is intended to serve as a quick reference guide for antiretroviral treatment (ART) in adults, pregnant women, adolescents and paediatric clients, and as a job aide for healthcare workers and implementing partners. This document is not intended to be exhaustive; for more information or details on any recommendations, or on the prevention of mother-to-child transmission, please refer to the comprehensive Consolidated HIV Guidelines document and the Guideline for the Prevention of Mother to Child Transmission of Communicable Infections (HIV, Hepatitis, Listeriosis, Malaria, Syphilis and TB) 2019.

### The objectives of this document are to:

- Provide guidance on initiation of ART in antiretroviral-naïve clients as well as those returning to care in the era of dolutegravir (DTG)
- Provide guidance for switching of clients already on ART to DTG-containing regimens
- Highlight critical areas for provision of integrated ART, TB, and family planning services.

All people either currently on ART, or newly initiated on ART, should be screened for TB and assessed for TB preventive therapy (TPT) as indicated.

The preferred first-line ART regimen is tenofovir disoproxil fumarate-lamivudine-dolutegravir (TLD) for those clients initiating ART, experiencing side-effects to EFV, or for those who prefer to use DTG after being given all the necessary information.

However, due to concerns around safety of TLD in the first first 6 weeks of pregnancy, tenofovir disoproxil fumarateemtricitabine-efavirenz (TEE) is recommended for women of childbearing potential wanting to conceive. For this reason, integration of family planning and ART services are of paramount importance, and issues of family planning and contraception should be discussed at every clinical interaction to understand the client's current fertility desires and healthcare needs.

The guideline broadly follows the process of care, namely:

- 1) ART eligibility and determining the timeframe for ART initiation
- 2) ART initiation
- 3) Management of the client on ART
- 4) Second and third-line ART regimens.

#### The Goals of ART **ART Eligibility ART Initiation** Management of and Determining the Client on ART Achieve Baseline clinical the Timeframe for Switching stable evaluation **ART Initiation** clients on ART Baseline laboratory Second • Who is eligible? to new first-line evaluation and Reasons to defer Dolutegravir regimens Third-line ART Monitoring a First-line ART **ART** client on ART regimens Regimens Management of **Dual treatment** VL results for HIV and TB Minimise the development of and mortality from HIV/AIDS

Improve quality of life



All people living with HIV (PLHIV) are eligible to start ART regardless of age, CD4 cell count and clinical stage. For all clients without contra-indications, ART should be initiated within 7 days, and on the same day if possible. Pregnant women, infants and children under five years, and clients with advanced HIV disease should be prioritised for rapid initiation. Certain clients (including pregnant women) may be able to initiate ART on the same day as their HIV diagnosis, provided that they are clinically well, and are motivated to start ART. While rapid, and same-day where possible, initiation is encouraged, all clients, particularly those with advanced HIV disease, should be carefully assessed for opportunistic infections that may necessitate ART deferral.

### **Medical Indications to Defer ART**

Indication	Action
TB symptoms (cough, night sweats, fever, recent weight loss)	Investigate for TB before initiating ART. If TB is excluded, proceed with ART initiation and TB preventive therapy (after excluding contra-indications to TPT). If TB is diagnosed, initiate TB treatment and defer ART. The timing of ART initiation will be determined by the site of TB infection and the client's CD4 cell count
Diagnosis of drug-sensitive (DS) TB at a non-neurological site (e.g. pulmonary TB, abdominal TB, or TB lymphadenitis)	Defer ART initiation as follows:  • If CD4 < 50 cells/μL − initiate ART within 2 weeks of starting TB treatment, when the client's symptoms are improving, and TB treatment is tolerated  • If CD4 ≥ 50 cells/μL − initiate ART 8 weeks after starting TB treatment
Diagnosis of drug-resistant (DR) TB at a non-neurological site (e.g. pulmonary TB, abdominal TB, or TB lymphadenitis)	Initiate ART after 2 weeks of TB treatment, when the client's symptoms are improving, and TB treatment is tolerated
Diagnosis of DS-TB or DR-TB at a neurological site (e.g. TB meningitis or tuberculoma)	Defer ART until 4-8 weeks after start of TB treatment
Signs and symptoms of meningitis	Investigate for meningitis before starting ART
Cryptococcal antigen (CrAg) positive in the absence of symptoms or signs of meningitis	Defer ART until the first 2 weeks of fluconazole prophylaxis has been completed
Confirmed cryptococcal meningitis	Defer ART until 4-6 weeks of antifungal treatment has been completed
Other acute illnesses e.g.  Pneumocystis jirovecii pneumonia (PJP) or bacterial pneumonia	Defer ART for 1-2 weeks after commencing treatment for the infection
Clinical symptoms or signs of liver disease	Confirm liver injury using ALT and total bilirubin levels. ALT elevations > 120 IU/L with symptoms of hepatitis, and/or total serum bilirubin concentrations > 40 $\mu$ mol/l are significant. Investigate and manage possible causes including hepatitis B, druginduced liver injury (DILI), or alcohol abuse



A clinical assessment and laboratory baseline investigations should be done in order to initiate ART. However, laboratory results do not need to be available to start clients on ART on the same day, provided they have no clinical evidence of TB, meningitis or renal disease. In addition, all clients, and caregivers of paediatric clients, must receive counselling on how to administer medication, monitor side-effects and deal with challenges to adherence.



### Baseline Clinical Evaluation for Adults and Adolescents, Pregnant Women, and Children < 10 years

The baseline clinical evaluation of a client about to start ART requires a thorough **history and clinical examination**. The minimum components of the baseline clinical evaluation are outlined in the table below.

Commonweat of the		Further	Action Required	
Component of the Baseline Clinical Evaluation	Purpose	Adolescents (10-19 years) and Adults	Pregnant Women	Children (< 10 years)
Recognise the client with respiratory, neurological, or abdominal danger signs needing urgent care	To identify opportunistic infections and conditions needing urgent care or referral	Identify respiratory, neurological, or abdominal danger signs as outlined in Adult Primary Care (APC) guideline	Identify danger signs as outlined in the Maternity Care guidelines	Identify danger signs as classified in the IMCI Chart booklet
Nutritional Assessment	To identify recent weight loss that may indicate an active opportunistic infection (OI) or other pathology. To identify underweight/ obese clients requiring nutritional and lifestyle support	Measure weight and height and leight and determine BMI (kg/m²): < 18.5 = underweight; 18.5 to 25 = normal; > 25 to < 30 = overweight; ≥30 = obese	Measure mid upper arm circumference (MUAC) Women with MUAC < 23 cm require additional nutritional support/ referral	Plot weight, height and head circumference (if < 2 years) on growth chart, and measure MUAC to identify moderate and severe malnutrition
Screen for TB	To identify clients with a positive TB screen who require further investigations for TB To identify clients with a negative TB screen who may be eligible for TPT (see page 7)	Identify symptoms of cough, night sweats, fever, recent weight loss as outlined in the TB screening tool	Do a TB symptom screen and TB GeneXpert for all HIV-positive women at first visit in antenatal clinic, due to the lower sensitivity of the TB symptom screen in pregnant women	Identify symptoms of cough, night sweats, fever, recent weight loss as outlined in the TB screening tool
Screen for symptoms of meningitis	To diagnose and treat clients with cryptococcal and other forms of meningitis and reduce associated morbidity and mortality	Identify symptoms of headache, confusion or visual disturbances. With cryptococcal meningitis, clients may only present with a recurrent headache. Other symptoms may include fever, neck stiffness or coma. Refer the client for a lumbar puncture. Defer ART if meningitis is confirmed as outlined in "Medical Reasons to Defer ART" on page 3		

Component of the		Further	Action Required	
Baseline Clinical Evaluation	Purpose	Adolescents (10-19 years) and Adults	Pregnant Women	Children (< 10 years)
Screen for active depression, other mental health issues or substance abuse	EFV and, to a lesser extent DTG, are associated with neuropsychiatric sideeffects. In general, ART can be initiated, and cautiously monitored. Substance use can affect adherence	Screen for symptoms of depression, psychosis, and substance abuse		Screen for symptoms of depression in older children
Screen for major chronic non- communicable diseases (NCDs) (diabetes, hypertension, epilepsy)	To identify and manage clients with major chronic NCDs and/or comorbidities.  To identify and prevent potential drug interactions with ART e.g. metformin and anti-epileptic medications	Do blood pressure (BP), and urine dipstix for proteinuria and glucose. Identify other risk factors (smoking, increased waist circumference, age) and determine cardiovascular (CVS) risk. Manage NCDs and CVS risk factors as outlined in the PHC EML	Do blood pressure (BP), and urine dipstix for proteinuria and glucose	Identify the child with epilepsy and be aware of potential drug interactions of anti-epileptic treatment and ART
Screen for <b>pregnancy</b> and ask if planning to conceive	To identify pregnancy and facilitate early referral for antenatal care (ANC) and measures to prevent mother-to-child transmission (MTCT).  To assess fertility intentions and contraceptive needs if not pregnant.  To assess eligibility for DTG-containing regimens  Ask if the client is currently using contraception and if her last menstrual period occurred at the expected time. If she answered "no" to either question, do a urine pregnancy test		N/A	N/A
Symptom screen for sexually transmitted infections (STIs)	To identify and treat STIs in sexually active clients	STI screening should include the following three questions: "Do you have any genital discharge?" "Do you have any genital ulcers?" "Has/have your partner(s) been treated for an STI in the last 8 weeks?		N/A
Neurodevelopmental screen	To identify children with neurodevelopmental delay requiring intervention/referral and follow-up	N/A	N/A	Screen for developmental delays as outlined in the child's Road to Health Booklet (RTHB)
WHO clinical stage	After the baseline clinical evaluation has been completed by means of a thorough history and clinical examination, the client's WHO clinical stage can be determined:			
	At ART initiation, WHO clinical stage helps us to: Understand the severity of the client's clinical condition and the associated risk of mortality Determine the urgency and timing of ART initiation Determine if cotrimoxazole prophylaxis (CPT) is indicated (see "Indications for CPT" on page 7)			

### Baseline Laboratory Evaluation for Adults and Adolescents, Pregnant Women, and Children includes the following:



The following baseline laboratory investigations should be performed routinely before a client initiates ART. Clients are not required to wait for the results of the baseline investigations prior to starting ART, but results should be checked at the next visit.

Laboratory evaluation	Purpose	Adolescents (10-19 years) and Adults	Pregnant Women	Children (< 10 years)
Confirm HIV test result	To confirm HIV status for those without documented HIV status	✓		✓
CD4 cell count/ %	To identify eligibility for CPT	See "Indications for starting and stop	oping cotrimoxazole" in table on pa	age 7
	To identify eligibility for cryptococcal antigen (CrAg) screening	A reflex CrAg test will be done autor CD4 counts < 100 cells/μL	natically by the laboratory on all	N/A
Creatinine and eGFR if TDF used	To assess renal insufficiency	See table titled "Assessing Renal Fu	nction" on page 7	N/A
Haemoglobin (Hb)	To identify and manage anaemia; to determine eligibility for zidovudine (AZT) where necessary	If Hb is low, do a full blood count (FBC). Characterise according to mean corpuscular volume (MCV) as either microcytic, normocytic, or macrocytic and manage accordingly <sup>1</sup>	. Characterise according to if Hb < 10 g/dL. A corpuscular volume (MCV) Refer if < 8 g/dL and symptoms, if anaemia diagnosed at 36 weeks gestation or later, or if	
GeneXpert	To diagnose TB	Only for those clients with a positive TB symptom screen  Regardless of TB symptoms, routinely do a TB GeneXpert for all HIV-positive women at first visit in antenatal clinic, due to the lower sensitivity of the TB symptom screen in pregnant women		Only for those with a positive TB symptom screen
Cryptococcal antigen test (CrAg) if CD4 < 100 cells/ µL	To identify asymptomatic clients who need pre-emptive fluconazole treatment	A reflex CrAg test will be done automatically by the laboratory on all CD4 counts < 100 cells/ $\mu$ L If CrAg-negative, no fluconazole is required If CrAg-positive, the client will require treatment of the infection All clients with a positive CrAg should be referred for a lumbar puncture and further management should be discussed with an expert, or one of the helplines provided on page 16		N/A
Cervical cancer screening	To identify women with cervical lesions and manage appropriately	All HIV-positive women should be screened for cervical cancer at diagnosis and subsequently every 3 years if the screening test is negative. If positive, she should be referred for colposcopy and further interventions  Pregnancy does not preclude screening for cervical cancer and it can be performed up to 20 weeks of gestation. However, pap smear results may be more difficult to interpret in pregnancy, and any abnormal smears should be repeated at 6 to 12 weeks after delivery.		N/A
HBsAg	To identify those co-infected with hepatitis B (HBV)	If positive, exercise caution in stoppi prevent hepatitis flares	N/A	

<sup>&</sup>lt;sup>1</sup> As outlined in the PHC EML 2018

	Assessing Renal Function					
(E)	Age/pregnancy Status	What must be measured?	Acceptable level for TDF use			
	≥ 10 and < 16 years of age	eGFR using Counahan Barratt formula	> 80 mL/min/1.73 m <sup>2</sup>	Counahan Barratt formula eGFR (mL/min/1.73 m²)		
	Adults and adolescents ≥ 16 years	eGFR using MDRD equation <sup>1</sup>	> 50 mL/min/1.73m <sup>2</sup>	height [cm] x 40		
	Pregnant women	Absolute creatinine level	< 85 μmol/L	creatinine [μmol/L]		

Modification of Diet in Renal Disease Study (MDRD) equation. The MDRD formula is automatically calculated by the laboratory for those 18 years and older. For assistance in manually calculating the eGFR for adolescents between 16 and 18 years of age, please contact one of the helplines provided on page 16. Alternatively, use the calculator provided at https://www.mdcalc.com/mdrd-gfr-equation, or one of numerous smartphone applications available for this purpose. Ensure that the website/application uses the correct unit of measurement (i.e. μmol/L) for the creatinine level

### Indications for Starting and Stopping Cotrimoxazole Preventive Therapy (CPT)

Age and HIV status	When to Start	When to Stop
HIV-positive infant under 1 year of age	All children under 1 year should be on cotrimoxazole irrespective of CD4% or clinical stage	
HIV-positive child 1-5 years of age	CD4% ≤ 25 %, WHO Stage 2, 3, and 4	Discontinue if CD4 count > 25 %, regardless of clinical stage
HIV-positive child under 5 years of age with PJP infection	Start CPT after PJP treatment is completed	Continue CPT until 5 years of age and stop thereafter only if CD4 criteria in the older-than-five category are met
HIV-positive adults and children older than 5 years	CD4 count ≤ 200 cells/μL, WHO Stage 2, 3 and 4	Discontinue if CD4 count > 200 cells/μL, regardless of clinical stage

### **TB Preventive Therapy**

All clients starting ART, or already on ART, and who have not yet received TB Preventive Therapy (TPT), should be considered for TPT. Prior to initiating TPT, active TB should be ruled out by screening for TB symptoms. A Tuberculin skin test (TST) is not required prior to starting TPT.

Category of Client	Specific Eligibility Criteria	Treatment and Duration
Adult or adolescent > 15 years (non-pregnant)	Any CD4 count. Exclude active liver disease, alcohol abuse, or known hypersensitivity to isoniazid	Isoniazid, oral, 300 mg daily for 12 months and pyridoxine 25 mg daily
Children who are contacts of index TB cases	Children < 5 years (regardless of HIV status), and children 5-14 years who are HIV-positive	Isoniazid, oral, 10 mg/kg/day for 6 months (maximum dose 300 mg daily) and pyridoxine daily
Pregnant women	Eligible if CD4 count ≤ 350 cells/μL. If CD4 > 350 cells/uL, defer TPT till 6 weeks after delivery*	Isoniazid, oral, 300 mg daily for 12 months and pyridoxine 25 mg daily

<sup>\*</sup> The APPRISE randomised control trial found a higher incidence of adverse pregnancy outcomes in mothers who used TPT in pregnancy

### Dolutegravir (DTG) Overview

For further detail on switching **existing stable clients on ART** between regimens, see "Switching Stable Clients on ART Between First-Line Regimens" on page 13

Class of ARV: Integrase Inhibitor (InSTI)

Formulations:

- Fixed-dose combination: tenofovir (TDF) 300 mg + lamivudine (3TC) 300 mg + DTG 50 mg (TLD). TLD can be prescribed for clients ≥ 35 kg and ≥ 10 years of age
- DTG 50 mg tablet

Standard Dose: Children ≥ 20 kg; adolescents and adults: DTG 50 mg daily

**DTG dose with concomitant TB treatment:** Double DTG dose to 50 mg 12-hourly. If on TLD FDC, add DTG 50 mg 12 hours after TLD dose

**Side-effects:** Usually mild and self-limiting. Side-effects include insomnia, headache, central nervous system (CNS) effects, and gastrointestinal effects. Weight gain has emerged as a side effect of this class of drugs; clients who are overweight should receive lifestyle interventions (see below) and obese clients may be considered for EFV. DTG is known to decrease tubular secretion of creatinine without affecting glomerular filtration. Serum creatinine levels increase early in treatment (by less than 15%), remain stable throughout therapy, and are not an indication to stop DTG. A creatinine level that keeps on rising, is however a cause for concern and could indicate TDF toxicity or other underlying pathology. DTG can be taken in the evening or the morning as per the clients's preference. However, if the client develops insomnia, TLD should be taken in the morning.

**DTG** and neural tube defects: DTG may increase the risk of neural tube defects (NTDs). The absolute risk is very low and translates into a risk difference of 2 additional NTDs per 1000 periconception exposures to DTG (0.3% risk), compared to EFV ART at conception (0.1% risk). DTG should be avoided periconception and in the first 6 weeks of pregnancy. The neural tube closes by the end of the sixth week of pregnancy (fourth week post-conception). DTG appears to be safe if started after the neural tube has closed. Thus, there is no risk of NTDs with TLD use after this period. Women of childbearing potential (WOCP) should be counseled regarding the risk of NTDs and be allowed to make an informed choice. Contraception is recommended for all women who do not currently wish to become pregnant.



Care should be provided in ways that respect women's autonomy in decision-making about their health, and services must provide information and options to **enable women to make informed choices**. Women of childbearing potential should be given all necessary information on DTG- and EFV-containing regimens, including the benefits and potential risks of neural tube defects (NTDs) with DTG use during periconception period, as well as known risks of EFV-based regimens.

Benefits of using DTG	Risks of using DTG
Provides rapid viral suppression	DTG may increase the risk of neural tube defects (NTDs) if
High genetic barrier to resistance	used in the first four weeks after conception
No interaction with hormonal contraceptives	Drug interactions with
Side-effects are mild and uncommon	Rifampicin

Benefits of using EFV	Risks of using EFV
Safe in pregnancy	Low genetic barrier to resistance
No significant interaction	Drug interactions with contraceptives
with TB treatment	Neuropsychiatric side- effects

# METHODS FEMALE CONDOM ORAL CONTRACEPTION

**FEMALE CONTRACEPTIVE** 

Women should be **provided a choice of contraceptive options**, which includes condoms, oral contraceptives, implants, injectables, and intra-uterine contraceptive devices (IUCDs). Dual methods are recommended, and consist of a hormonal method or IUCD to prevent pregnancy, and a barrier method (male/female condoms) to prevent STIs and HIV transmission.

Contraceptive choices need to respect and fulfill human rights and enable clients to make informed choices for themselves. Client contraceptive choices, however, are often influenced directly or indirectly by social, economic and cultural factors. It is in this context that clients should be given comprehensive, scientifically accurate information in order to assist them to make an informed, voluntary choice of a contraceptive method.

<sup>&</sup>lt;sup>1</sup> "Updated recommendations on first-line and second-line antiretroviral regimens and post-exposure prophylaxis and recommendations on early infant diagnosis of HIV July 2018", page 5. Available at: http://apps.who.int/iris/bitstream/handle/10665/273632/WHO-CDS-HIV-18.18-eng.pdf?ua=1

### **Lifestyle Interventions**

All clients should be encouraged to apply the following lifestyle changes as appropriate: Maintain an ideal weight, i.e. BMI  $< 25 \text{ kg/m}^2$ . Overweight clients with BMIs  $> 25 \text{ kg/m}^2$  should reduce their weight. Alcohol intake should be reduced to < 2 standard drinks per day for men, and < 1 for women on no more than 5 out of 7 days per week. A prudent eating plan should be followed i.e. low fat, high fibre and unrefined carbohydrates, with fresh fruit and vegetables. Regular moderate aerobic exercise, e.g. 30 minutes of brisk walking 3-5 times per week (150 minutes/week). The client should be advised to stop smoking.

### **Drug Interactions with Dolutegravir**

Interacting Drug	Effect of Co-Administration	Recommendation
Rifampicin	Dolutegravir	Double DTG dose to 50 mg 12-hourly. If on TLD FDC, add DTG 50 mg 12 hours after TLD dose
Polyvalent cations (Mg <sup>2+</sup> , Fe <sup>2+</sup> , Ca <sup>2+</sup> , Al <sup>3+</sup> , Zn <sup>2+</sup> ) e.g. antacids, sucralfate, multivitamin and nutritional supplements	Dolutegravir	Calcium supplements decrease DTG concentrations if taken together on an empty stomach. To prevent this, DTG and calcium supplements can be taken at the same time if taken with food.  Iron supplements decrease DTG concentrations if taken together on an empty stomach. To prevent this, DTG and iron supplements can be taken at the same time if taken with food. However, calcium and iron supplements must be taken at least 4 hours apart.  Magnesium/aluminium containing antacids decrease DTG concentrations regardless of food intake and should be taken a minimum of 2 hours after or 6 hours before DTG
Anticonvulsants:  Carbamazepine Phenobarbital Phenytoin	Dolutegravir	Avoid coadministration if possible. Alternative agents that do not interact with DTG include valproate, lamotrigine, levetiracetam, and topiramate. Remember that valproate is contra-indicated during pregnancy. Double DTG dose to 50 mg 12-hourly for carbamazepine if an alternative anticonvulsant cannot be used
Metformin/DTG	Metformin	DTG increases metformin levels. Maximum metformin dose 500 mg 12-hourly

Drug interactions can result in suboptimal drug levels which can cause

- an elevated viral load
- drug resistance, due to replicating virus in the presence of subtherapeutic drug levels

This table includes some of the most important drug interactions with DTG. Note that efavirenz, lopinavir/r and atazanavir/r also have important drug interactions. For more information, please refer to the following resources:

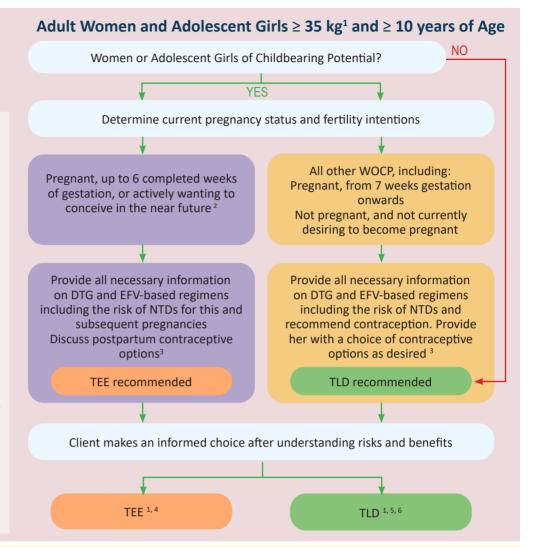
www.hiv-druginteractions.org/checker,

the Liverpool HIV iChart application for smart phones, or any of the helplines provided on page 16

### First-Line ART Regimens in Adults, Adolescents, Pregnant Women, Children, Infants, and Neonates



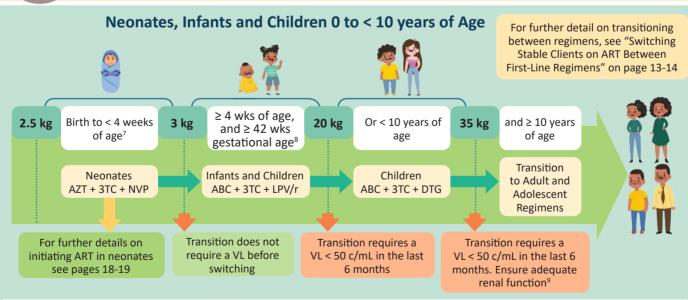
- For adolescent girls who weigh less than 35 kg, replace tenofovir with abacavir (ABC)
- Women wanting to conceive should be started on folate and should be counselled to defer attempts to conceive until they are virally suppressed. See also "Contraception and Safe Conception" on page 9 of the PMTCT guideline.
- Women should be provided a choice of contraceptive options (which includes condoms, oral contraceptives, implants, injectables, and IUCDs)
- Women who choose to use TEE around the time of conception can be offered a switch to TLD if their VL is suppressed at 3-months on ART.
- Documentation that the woman has been counselled and consents to receive DTG must be included in the patient's chart/file.
- If a woman's fertility intentions change and she is concerned about the risk of NTDs, she can be offered a switch from TLD to TEE, provided that she has a suppressed VL in the last 6 months





Adult Men and Adolescent Boys ≥ 35 kg and ≥ 10 years of Age

TLD preferred



- <sup>7</sup> For preterm neonates and neonates with birth weight < 2.5 kg, or neonates with severe anaemia, obtain advice from an expert or through one of the helplines provided on page 16
- 8 For infants ≥ 4 weeks of age, ≥ 42 weeks gestational age, but weighing less than 3 kg, a paediatric expert should be consulted to determine the appropriate regimen
- 9 Before switching to TDF, ensure adequate renal function by checking eGFR/creatinine as outlined in table on page 7



### ART Initiation in Women and Adolescent Girls Diagnosed with HIV during Labour

During labour, give a stat single fixed-dose combination tablet of TLD and a stat single dose of nevirapine (NVP).

Lifelong ART should be initiated the following day. TLD and a contraceptive method is recommended. However, she should be provided with all necessary information on DTG and EFV-based regimens including the risk of NTDs, and enabled to make an informed choice. Provide her with a choice of contraceptive options as desired.

Appropriate ART literacy education should be given to the woman before she leaves the facility. Provide a 2-month supply of her chosen first-line ART regimen at discharge from labour ward.

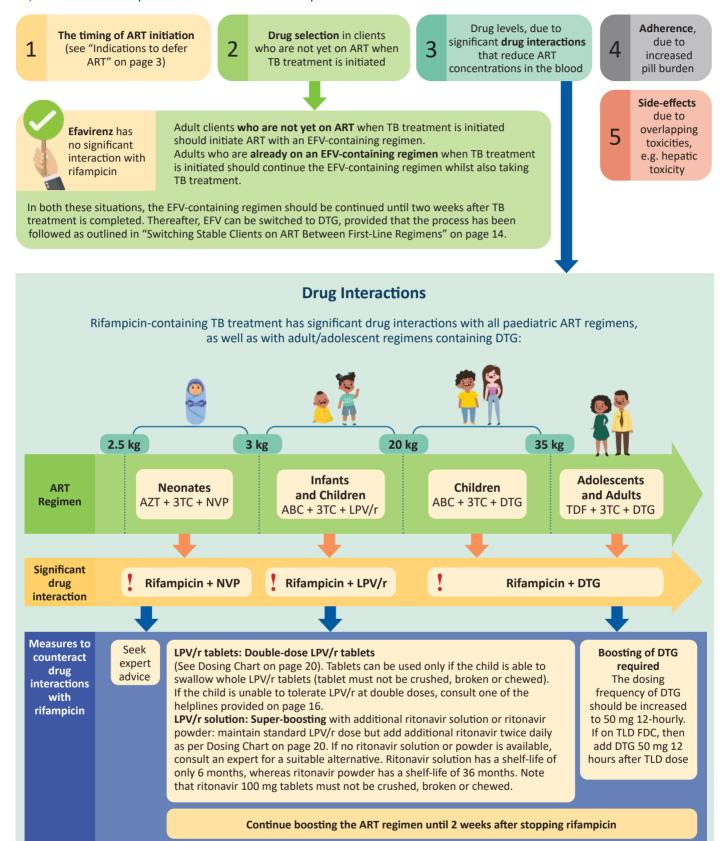
### Re-initiating ART in Clients who have Interrupted Treatment

Take a thorough history including:

- 1) which drugs the patient was taking, and for how long;
- 2) the reasons for stopping ART;
- 3) side-effects; and
- 4) any information on VL measurements whilst on ART.
- If the patient was well on their first-line regimen, side-effects were not the reason for stopping ART, and their VL was suppressed (or no VL result is available), restart the first-line regimen they were on at the time of interruption. Do a VL after 3 months on ART. The majority of clients should suppress by 3 months on ART. For those that remain unsuppressed, provide enhanced adherence support and repeat the VL at 6 months on ART (3 months later). If their VL is < 1000 c/ml at either the 3- or 6-month VL, they can be offered a single drug switch to DTG. If their VL is ≥ 1000 c/ml at 6 months on ART, manage the virological failure in accordance with their specific regimen (see the "Management of VL results" algorithm on page 16). If in doubt, contact one of the helplines provided on page 16.
- If the client stopped treatment due to side-effects, manage as outlined in the comprehensive Consolidated HIV Guidelines document, or contact one of the helplines provided on page 16.
- If the client was failing but is still clinically well, consider restarting their original first line therapy.
- If the client is ill, consider a new regimen, consulting an experienced clinician as necessary.

### Dual Treatment of HIV and Active TB in Neonates, Infants, Children, Adolescents and Adults

TB/HIV co-infection impacts on ART in a number of ways. It affects:





### **Managing the Client on ART**

### Switching Stable Clients on ART Between First-Line Regimens

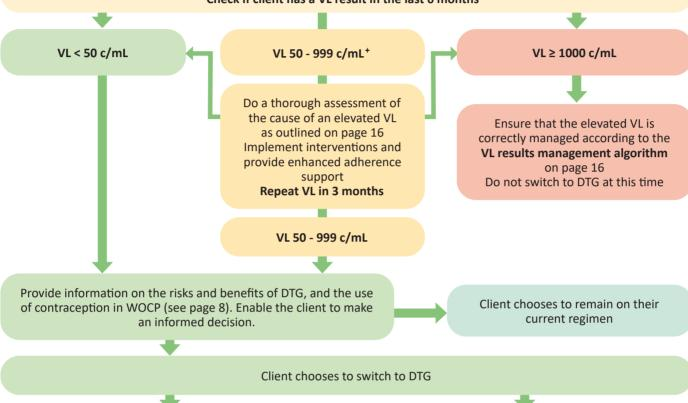


### Switching Adults, and Adolescents who are on First-line Adult Regimens

### **Routine VL Monitoring:**

(First VL at 6 months on ART. If virally suppressed (< 50 c/mL), repeat VL at 12 months on ART, and 12-monthly thereafter if viral load remains suppressed)

### Check if client has a VL result in the last 6 months\*



If current regimen is TDF + 3TC/FTC + EFV/NVP

If current regimen is AZT/ABC <sup>2</sup> + 3TC + EFV/NVP

Switch to TDF + 3TC/FTC + DTG1

Switch to AZT/ABC + 3TC + DTG1



Only switch a **stable pregnant woman** on ART from EFV to DTG if her VL is < 50 copies/mL, and she **is no longer in the** first 6 weeks of pregnancy. A switch to DTG needs to be preceded by WOCP being given all necessary information on DTG and EFV-based regimens including the risk of NTDs. Discuss postpartum contraceptive options and allow her to make an informed choice.



Warn the client of the new side-effects that may be experienced when switching to DTG (insomnia, headache, GIT disturbances). These are usually mild and self-limiting. If the client experiences insomnia, DTG can be taken in the morning.

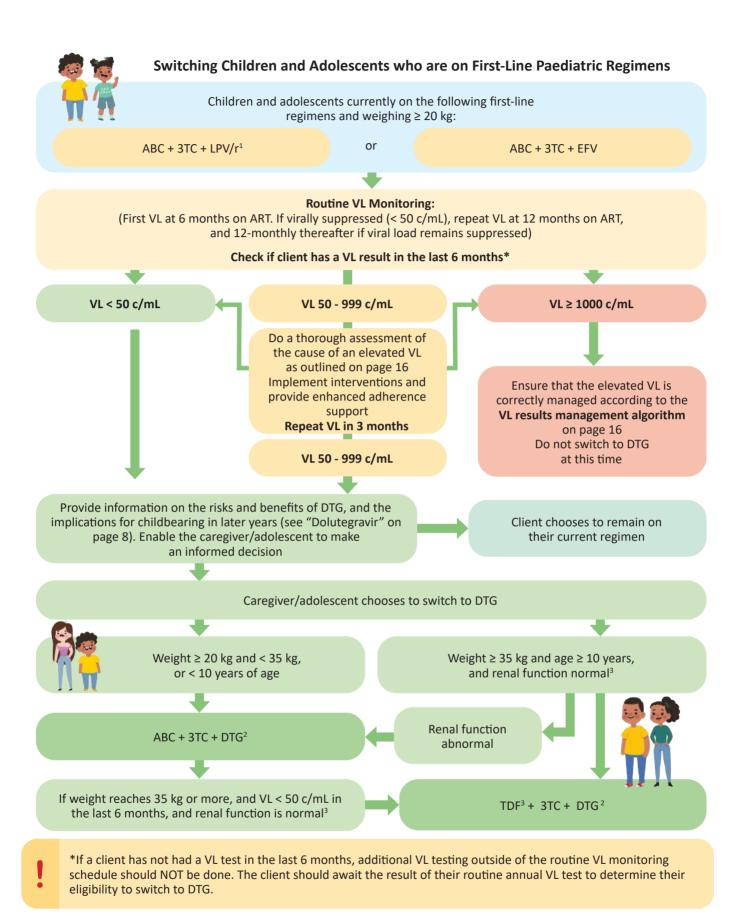


\*If a client has not had a VL test in the last 6 months, additional VL testing outside of the routine VL monitoring schedule should NOT be done. The client should await the result of their routine annual VL test to determine their eligibility to switch to DTG.

\*Clients on CCMDD can be considered for a switch to TLD and remain on CCMDD if they have a VL < 50 c/mL in the last 6 months. For more information see the TLD Transition Guide for Implementers, or the CCMDD SOP: Changing of ARV regimen from TEE to TLD (CCMDD SOP-16).

Discuss and provide sexual and reproductive health services for the sexually active adolescent/adult.

Assess the reason for exclusion of TDF from the NRTI backbone. If TDF was excluded due to TDF-induced nephrotoxicity, continue using the same NRTI backbone. If TDF was excluded due to non-TDF related renal failure that has since resolved, the use of TDF can be reconsidered. Before switching to TDF, ensure adequate renal function by checking eGFR/creatinine as outlined in the table "Assessing Renal Function" on page 7



- Switching LPV/r to DTG in this regimen applies strictly to first-line regimens only. If ABC + 3TC + LPV/r is used as a second-line regimen, it is possible that both NRTIs in the regimen are inactive. DTG should not be used without at least 1 active NRTI. If DTG is to be considered within a second-line regimen, expert guidance should be sought to ensure that at least 1 NRTI is active.
- Discuss and provide sexual and reproductive health services for the sexually active adolescent/adult.
- 3 Before switching to TDF, ensure adequate renal function by checking eGFR/creatinine as outlined in the table "Assessing Renal Function" on page 7

### **Monitoring on ART**

Providing quality care at the follow-up visit is essential to promote adherence, achieve and sustain viral suppression, minimise side-effects and toxicities, and promote quality of life. A client on ART should be monitored to:

1

Determine clinical response to ART

2

Determine the virological and immunological response to ART

3

Detect and manage any side-effects and toxicities

The following components should be included in the **clinical assessment**:

### Weight (adults)

An assessment of trends in weight in adults

### Growth and neurodevelopment (children)

An assessment of trends in weight, height, head circumference, and neurodevelopment



Remember to adjust ART dosage according to weight!

### Screen for TB and other Ols:

to diagnose and provide treatment; to adjust ART regimen if required; to determine if TB preventive therapy is required

### WHO clinical staging

to determine response to ART, and CPT eligibility

Screen for pregnancy and ask if planning to conceive as outlined in the table for "Baseline Clinical Evaluation" on page 5

**Viral load** should be measured to timeously detect problems with adherence or treatment failure

At month 6 on ART and month 12 on ART Thereafter, if virally suppressed, repeat every 12 months

Remember, an elevated VL is a medical emergency!
Assess and manage according to the "Management of VL results" algorithm on page 16

### The CD4 count

should be measured to monitor susceptibility to opportunistic infections and eligibility for CPT

At month 12 on ART
Thereafter, repeat every 6 months
until client meets criteria to
discontinue CPT. Stop CD4
monitoring if client's VL remains
below 1000 c/mL.

If VL ≥1000 c/mL, monitor CD4 count
every 6 months.

**Side-effects and ART toxicities** can affect adherence and endanger the client's health:

### **Drug side-effects**

Ask about side-effects at each visit (e.g. sleep or gastrointestinal disturbances)

### **TDF-induced nephrotoxicity**

If on TDF, do creatinine and eGFR\* at months 3, 6 and 12
Thereafter, repeat every
12 months

### Dyslipidaemia

If on a PI-based regimen (LPV/r, ATV/r, DRV/r), do total cholesterol and triglycerides (TGs) at month 3

If above acceptable range, do fasting cholesterol and TGs and if still above acceptable range, obtain expert advice

### Anaemia and neutropaenia

If on AZT, do a full blood count and differential white cell count at months 3 and 6
Thereafter, repeat if clinically indicated

Counahan Barratt formula

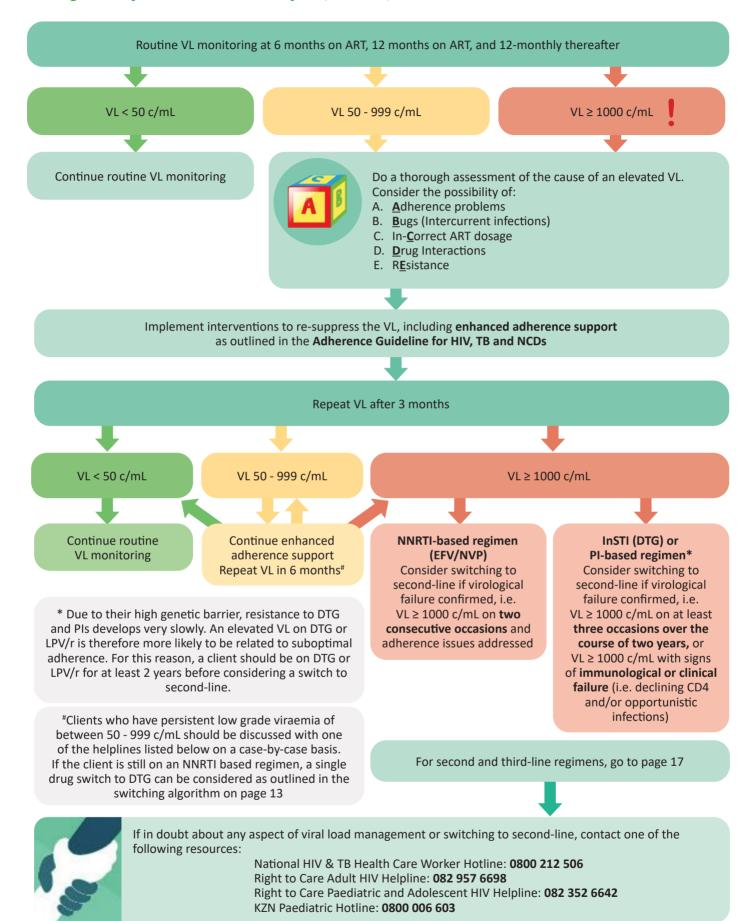
eGFR (mL/min/1.73 m<sup>2</sup>)

height [cm] x 40 creatinine [μmol/L]

#### \*Assessing Renal Function Age/pregnancy Acceptable level What must be measured? for TDF use status eGFR using Counahan > 10 and < 16 years of age > 80 mL/min/1.73 m<sup>2</sup> Barratt formula Adults and adolescents eGFR using > 50 mL/min/1.73m<sup>2</sup> ≥ 16 years MDRD equation<sup>1</sup> Pregnant women Absolute creatinine level < 85 µmol/L

Modification of Diet in Renal Disease Study (MDRD) equation. The MDRD formula is automatically calculated by the laboratory for those 18 years and older. For assistance in manually calculating the eGFR for adolescents between 16 and 18 years of age, please contact one of the helplines provided on page 16. Alternatively, use the calculator provided at https://www.mdcalc.com/mdrd-gfr-equation, or one of numerous smartphone applications available for this purpose. Ensure that the website/application uses the correct unit of measurement (i.e. µmol/L) for the creatinine level

### Management of Viral Load Results in Infants, Children, Adolescents and Adults





### Second-Line (2L) and Third-Line (3L) ART Regimens

If in doubt about any aspect of switching to second-line, contact one of the helplines provided on page 16

### Second-line ART Regimens for Adults with Confirmed Virological Failure

<b>6</b>							
	First-Line Regimens			Second-Line Reg	gimens		
T II	NNRTI-base	ed Regimen	InSTI-based Regin	nen for > 2 years	2 years PI-based or InSTI-based Regimen for > 2 years		
Regimen	TDF + 3TC/FTC + EFV/NVP		TDF + 3TC/FTC + EFV/NVP TDF + 3TC/FTC + DTG		AZT/TDF + 3TC/FTC + LPV/r or ATV/r or DTG		
Resistance Testing	Resistance test <u>not</u> required Resistance testing not require		Resistance test <u>not</u> required		g not required <sup>4</sup>	Resistance test r	equired
Resistance Test results	Not ap	plicable	Not applicable		No PI or InSTI resistance PI or InST resistance		
HBV Co-infection Status <sup>1</sup>	HBV-negative	HBV-positive	HBV-negative	HBV-positive	HBV-positive or -negative		
New Regimen	AZT + 3TC/FTC + DTG <sup>2</sup>	TDF <sup>1</sup> + AZT + 3TC/FTC + DTG <sup>2</sup>			Continue current regimen and address adherence.	Refer to Third- Line Committee.	
	If DTG not suitable <sup>2</sup> , AZT + 3TC/FTC + LPV/r	If DTG not suitable <sup>2</sup> , TDF + 3TC + LPV/r <sup>3</sup>	AZT + 3TC/FTC + LPV/r	TDF + 3TC/FTC + LPV/r <sup>3</sup>	If intolerance to LPV/r is affecting adherence, discuss possible substitutions with an expert	Regimen will be determined by results of resistance test	

### Second and Third-line ART Regimens for Children and Adolescents with Confirmed Virological Failure

All children and adolescents with confirmed virological failure should be discussed with an expert.

M W	NNRTI-bas	sed Regimen	PI-b	ased Regimen for > 2 y	InSTI-based Regimen for > 2 years					
Regimen	• •	OF + 3TC/FTC + V/NVP	ABC/AZT	/TDF + 3TC/FTC + LPV/	ABC/AZT/TDF + 3TC/FTC + DTG					
Resistance Testing	Resistance te	est not required	Re	esistance test requi	Resistance test required					
Resistance Test Results	Not ap	pplicable	No P	I resistance	PI resistance (or genotype unsuccessful)	No InSTI resistance	InSTI resistance			
Weight	< 20 kg	≥ <b>20</b> kg	< 20 kg	≥ <b>20</b> kg	All	All children/adolescents of DTG will be ≥ 20 kg				
New Regimen or Other Action Required	ABC/AZT + 3TC + LPV/r <sup>3</sup>	2 NRTIs + DTG <sup>2</sup> In consultation with an expert, ensure that at least 1 NRTI is active <sup>5, 6</sup> If NRTI activity cannot be confirmed,	Continue current regimen and address adherence	2 NRTIs + DTG <sup>2</sup> In consultation with an expert, ensure that at least 1 NRTI is active <sup>5</sup> If NRTI activity cannot be confirmed, expert	Refer to Third- line committee	2 NRTIs + DTG <sup>2</sup> In consultation with an expert, ensure that at least 1 NRTI is active <sup>5</sup> If NRTI activity cannot be	Refer to Third-line committee			
		expert will recommend 2 NRTIs + PI/r		will recommend 2 NRTIs + PI/r. Adherence must be addressed		confirmed, refer to Third-line committee				

- Always check hepatitis B status before stopping TDF. If a client has chronic hepatitis B, stopping TDF may lead to a severe hepatitis flare. If hepatitis B-positive, TDF should be continued in the second-line regimen.
- Before DTG initiation, all women and adolescent girls of childbearing potential must be appropriately counseled on the potential risk of NTDs with DTG use around conception and within the first 6 weeks of pregnancy. They should be provided with contraceptives as desired (see "Using Dolutegravir in WOCP" on page 30).
- In the EARNEST study, LPV/r was shown to be effective even if combined with two NRTIs that are known to have genotypic resistance. For this reason, AZT is omitted from LPV/r-containing regimens when TDF is continued due to HBV co-infection. Resistant NRTIs may be recycled with an active PI if no other feasible options are available.
- Current resources do not allow for resistance testing for adults and adolescents failing a first-line DTG-based regimen, and it is as yet unclear whether INSTI resistance testing is of any value in first-line DTG failure.
- From the DAWNING study, DTG was shown to achieve viral suppression when used in combination with two NRTIs, at least one of which was fully active. It is as yet unknown if DTG will work if combined with two NRTIs, neither of which are fully active.
- For adolescents failing an ABC, 3TC and EFV containing regimen, TDF, 3TC and DTG (TLD) may be considered for their second-line regimen. Being a once daily, well tolerated regimen, TLD has significant adherence advantages, while the risk of cross-resistance between ABC and TDF is relatively low.



### Protocol for initiation of ART in HIV-infected neonates ≥ 2.5 kg at birth

**Birth HIV PCR test Indeterminate result:** Infant born to a woman Refer to the Guideline for living with HIV the Prevention of Mother-Ensure mother is on ART; to-Child Transmission of Advise on breastfeeding Communicable Infections (HIV, Positive Birth HIV PCR test Hepatitis, Listeriosis, Malaria, Actively trace and link to care Syphilis and TB) 2019 Initial counselling for mother/caregiver on positive birth HIV PCR and starting ART Baseline Assessment for neonate ≥ 2.5 kg Clinical review If neonate weighs < 2.5 kg Bloods: confirmatory HIV PCR, or unwell/TB/syphilis: CD4 count/%, FBC/differential count, ALT Discuss with regional (Genotype if mother is failing second level centre or third-line ART) Start ART on same day1 (if oral feeding is established) AZT (4 mg/kg/dose BD) 3TC (2 mg/kg/dose BD) NVP (6 mg/kg/dose BD) Review at 1 week of treatment: Clinical review and counselling Indeterminate / negative Check blood results, including confirmatory PCR: confirmatory PCR Refer to the Guideline for the Prevention of Mother-to-Child Transmission Review at 2 weeks of treatment: of Communicable Infections Clinical review and counselling (HIV, Hepatitis, Listeriosis, Malaria, Syphilis and TB) 2019 Review at 1 month of treatment: Clinical review and counselling Bloods: FBC/differential count Start cotrimoxazole prophylaxis Adjust medication If ≥ 3 kg: If still < 3 kg: If still < 3 kg: Switch NVP to LPV/r (Kaletra) Switch NVP to LPV/r assess failure to and AZT to ABC thrive; discuss with (Kaletra): 1 ml BD Dose ABC, 3TC, LPV/r as per Dose AZT 12 mg/kg/dose a paediatrician if SA NDOH dosing chart<sup>2</sup> BD, 3TC 4 mg/kg/dose BD questions/concerns Review monthly until 6 months of treatment: Adjust medication using dosing chart<sup>2</sup> Month 6: Do viral load VL lower than detectable limit: VL detectable: VL detectable Continue on ABC, 3TC, LPV/r Continue ABC, 3TC, LPV/r Review monthly until 1 year Adherence strengthening. Repeat VL and CD4 Review monthly. Repeat VL after 3 months If VL still detectable discuss Refer to documents below where numbered in the protocol: with paediatrician 1. Dosage chart if < 28 days of age (see page 19) 2. SA NDOH dosing chart (see page 20)

Please note, this protocol is meant as a guide, and there is allowance for flexibility after discussion with an expert.



### ARV Drug Dosing Chart for Children from birth - 28 days of age with birth weight ≥ 2.5 kg (≥ 35 weeks gestational age at birth)

	Lamivud	ine (3TC)	Zidovudi	ine (AZT)	Nevirapine (NVP)		
Target dose	O,	g/dose aily (BD)	O,	g/dose laily (BD)	6 mg/kg/dose TWICE daily (BD)		
Available formulation	10 m	g/mL	10 m	g/mL	10 mg/mL		
Weight (kg)	Dose in mL	Dose in mg	Dose in mL	Dose in mg	Dose in mL	Dose in mg	
≥ 2.5 - < 3	0.5 mL BD	5 mg BD	1 mL BD	10 mg BD	1.5 mL BD	15 mg BD	
≥ 3 - < 4	0.8 mL BD	8 mg BD	1.5 mL BD	15 mg BD	2 mL BD	20 mg BD	
≥4-<5	1 mL BD	10 mg BD	2 mL BD	20 mg BD	3 mL BD	30 mg BD	

- Dosing is based on the birth weight of the child and it is not necessary to change the dose before 28 days of age (for example if the weight decreases in the first week or two of life)
- Caregivers who will be administering ARV medication to the child must be supplied with a syringe (2 mL or 5 mL) for each of the 3 ARVs and shown how to prepare and administer the correct dose. If required, bottles and syringes should be colour coded with stickers and a sticker of the relevant colour used to mark the correct dose on the syringe.

Adapted from: Updated recommendations on first-line and second-line antiretroviral regimens and post-exposure prophylaxis and recommendations on early infant diagnosis of HIV: interim guidelines. Supplement to the 2016 consolidated guidelines on the use of antiretroviral drugs for treating and preventing HIV infection. Geneva: World Health Organization; 2018



### **Antiretroviral Drug Dosing Chart for Children (2019)**

Compiled by Child and Adolescent Committee of SA HIV Clinicians Society in collaboration with the Department of Health

				liee					liety			with the De					6					
	Target	Available formulations	Wt. (kg)	× 3	3 - 3.9	5 - 5.9	7 - 7.9	8 - 8.9		10 - 10.9	14 - 14.9	15 - 16.9	20 - 22.9	23 - 24.9	25 - 29.9	30 - 34.9	35 - 39.9	, ,				
Efavirenz (EFV)	By weight band ONCE daily	Caps/tabs 50, 200, 600 mg (not scored); FDC: TEE 300/200/600 mg			Avoid using when < 10 kg or < 3 years < 3 years caps/fabs nocte							1 x 200 mg cap/tab + 2 x 50 mg caps/tabs nocte			2 x 200 mg caps/tabs nocte		1 x 600 mg tab nocte OR FDC: TEE if	- 5				
Dolutegravir when on rifampicin	By weight band <b>TWICE daily</b>	Tabs 50 mg	q			Not currently recommended: dosing and formulations not available								1 x 50 mg tab bd		1 x 50 mg tab bd OR FDC: TLD if eligible od + 50 mg 12 hours after	TLD dose					
Dolutegravir (DTG)	By weight band ONCE daily	Tabs 50 mg, FDC: TLD 300/300/50 mg	divided or crushe						Not currently recommended:	dosing and formulations not available					1 x 50 mg tab od		1 x 50 mg tab od OR FDC: TLD if eligible od	0 1 6				
"Atazanavir (ATV) + ritonavir (RTV)	By weight band ONCE daily	ATV caps 150, 200 mg: RTV tabs 100 mg	and NOT chewed,	89			/LIV FIGURE	Avoid ATV capsules when < 15 kg	or < 6 years					ATV 1 x 200 mg cap od + RTV 1 x 100 mg		ATV 2 x 150 mg cap od + RTV 1 x 100 mg tab od						
ampicin Ifampicin) Is appropriate	Double-dose LPV/r tabs ONLY if able to swallow whole LPV/r tabs TWICE daily	Adult tabs 200/50 mg, Paed tabs 100/25 mg	ist be swallowed whole	nd infants weighing < 3		Do not use double-dose LPV/r tabs				3 × 100/25 mg tabs bd		4 x 100/25 mg tabs bd tabs bd OR 2 x 200/50 mg tabs bd			6 x 100/25 mg tabs bd OR 3 x 200/50 mg tabs bd		4 x 200/50 mg tabs bd OR 8 x 100/25 mg tabs bd	Woirbs (lea)				
Lopinavir/ritonavir when on rifampicin (and for 2 weeks after stopping rifampicin) Choose one of the 3 options below as appropriate	LPV/r std dose + super-boosting with ritonavir (RTV) powder TWICE daily (≥ 0,75 x LPV dose bd)	Oral powder 100 mg/packet	egravir & efavirenz mu	es (< 28 days of age) ar		100 mg (1 packet) bd				100 mg (1 packet) bd				200 mg (2 packets) bd			300 mg (3 packets) bd		400 mg (4 packets) bd			
Lopinavii (and for 2 <sup>o</sup> Choose one of	LPV/r std dose + super-boosting with ritonavir (RTV) solution TWICE daily (≥ 0,75 × LPV dose bd)	Solution 80 mg/ml	tonavir, ritonavir, dolut	prescribing for neonat	1 ml bd		1.5 ml bd		1.5 ml bd			1.5 ml bd		2 ml bd		2.5 ml bd	3 ml bd		4 ml bd	cted gestational age) or		
Lopinavir / ritonavir (LPV/r)	300/75 mg/m²/dose LPV/r <b>TWICE daily</b>	Sol. 80/20 mg/ml Adult tabs 200/50 mg, Paeds tabs 100/25 mg TABLETS MUST BE SWALLOWED WHOLE	Currently available tablet formulations of abacavir (except 60 mg), zidovudine, lopinavir/ritonavir, ritonavir, dolutegravir & efavirenz must be swallowed whole and NOT chewed, divided or crushed	Consult with a clinician experienced in paediatric ARV prescribing for neonates (< 28 days of age) and infants weighing < 3kg	*1 ml bd		*1.5 ml bd		2 ml bd	OR $2 \times 100/25$ mg paed tabs am + $1 \times 100/25$ mg paed tab pm	Choose only one option:	2.5 ml bd OR 2 x 100/25 mg paed tabs bd OR 1 x 200/50 mg adult tab bd	Choose only one option: 3 ml bd	2 x 100/25 mg paed tabs bd OR 1 x 200/50 mg adult tab bd	Choose only one option: 3.5 ml bd OR 3 x 100/25 mg paed tabs bd OR *1 x 200/50 mg adult tab bd 1 x 100/25 mg paed tab bd		Choose only one option: 5 ml bd 0 R 4 x 100/25 mg paed tabs bd 0 R -2 x 200/50 mg adult tabs bd	Avoid LPV/rtv solution in any full-term infant < 14 days of age and any premature infant < 42 weeks postconceptual age (corrected gestational age) or obtain expert advice.				
Zidovudine (AZT)	180-240 mg/m²/dose <b>TWICE daily</b>	Sol. 10 mg/ml Tabs 100 mg, 300 mg (not scored), FDC: AZT/3TC 300/150 mg	ons of abacavir (excep	Consult with a clinicia	6 ml bd	:	pq Jm 6	12 ml bd OR L x 100 mg tab bd		0R 1 x 100 mg tab bd	2.00	2 x 100 mg tabs am + 1 x 100 mg tab pm OR 15 ml bd 2 x 100 mg tabs bd OR 20 ml bd		1 x 300 mg tab bd OR 1 x AZI/3TC 300/150 mg		300/150 mg tab bd	any premature infant <					
Lamivudine (3TC)	4 mg/kg/dose <b>TWICE daily</b> OR If≥ 10 kg: 8 mg/kg/dose <b>ONCE daily</b>	Sol. 10 mg/ml Tabs 150 mg (scored), FDC: ABC/3TC 600/300 mg	ble tablet formulation		2 ml bd	3 ml bd 4 ml bd		pq pd		ml bd		4 ml bd		12 ml od		1×150 mg tab od OR 15 ml od	2 x 150 mg	OR 30 ml od	2 x 150 mg tab od	1	600/300 mg tab od	< 14 days of age and
Lan	4 mg/kg/dd If 2 8 mg/kg/d	Sol. : Tabs 150 FDC: ABC/3	urrently availal		2	æ	3 4 4 4 4 4 4 4 4 4 4 4 4 4 4 4 4 4 4 4		Choose only one option	6 ml bd		%×150 mg tab bd OR 8 ml bd	1 x 150 mg	OR OR 15 ml bd		1 x 150 mg tab bd		full-term infant				
Abacavir (ABC)	8 mg/kg/dose <b>TWICE daily</b> OR If ≥ 10 kg: 16 mg/kg/dose ONCE daily	Sol. 20 mg/ml Tabs 60 mg (scored, dispersible), 300 mg (not scored), FDC: ABC/3TC 600/300 mg	0		2 ml bd	2 ml bd 3 ml bd 4 ml bd		pq lm	Choose only one option	12 ml od OR 4 x 60 mg tabs od	7 C C C C C C C C C C C C C C C C C C C	1 x 300 mg tab od OR 15 ml od	1 x 300 mg tab + 1 x 60 mg tab od	1 x 300 mg tab + 2 x 60 mg tab od	2 x 300 mg tabs od	OR 1 × ABC/3TC	600/300 mg tab od	LPV/rtv solution in any				
Ak (	8 mg/kg/dc If ≥	Sol. 2 Tabs 60 mg (sr 300 mg ( FDC: ABC/3			2			4	Choose or	6 ml bd OR 2 x 60 mg abs bd		8 ml bd OR 2.5 x 60 mg tabs bd	10 ml bd	3 x 60 mg tabs bd		1 x 300 mg tab bd		* Avoid				
	Target dose	Available formulations	Wt. (kg)	<3	3 - 3.9	5 - 5.9	7 - 7.9	8 - 8.9		10 - 10.9	14 - 14.9	15 - 16.9	20 - 22.9	23 - 24.9	25 - 29.9	30 - 34.9	35 - 39.9					

\* Avoid LPV/rtv solution in any full-term infant < 14 days of age and any premature infant < 42 weeks postconceptual age (corrected gestational age Corrected gestational a

10 ml od

2 tabs od

10 ml or 1 tab od

5 ml or ½ tab od

2.5 ml od

Cotrimoxazole Dose

2.5 ml od



f	Hypersensitivity reaction (fever, rash, GIT & respiratory symptoms) may occur during first 6 weeks of therapy, very uncommon in black African patients. Symptoms typically worsen in the hours immediately after the dose and after each subsequent dose. Caregivers or patients should discuss symptoms early with the clinician rather than stopping therapy. Stop ABC permanently if hypersensitivity reaction has occurred.	Well tolerated, adverse-effects uncommon. Pure red cell aplasia causing anaemia can occur but is very rare.	Avoid or use with caution in neonates or children with anaemia (Hb < 8 g/dl) due to potential to cause bone marrow suppression.	TDF may be prescribed for adolescents ≥ 10 years of age AND ≥ 35 kg body weight after ensuring adequate renal function by checking eGFR/creatinine using the appropriate formula (refer to 2019 ART Clinical Guidelines). TDF is usually prescribed as part of an FDC tablet: TDF/FTC, TDF/FTC/EFV, TDF/3TC/EFV or TDF/3TC/DTG. To assess for TDF-induced nephrotoxicity, do creatinine and eGFR at months 3, 6 and 12 and thereafter repeat every 12 months.	Oral solution should be refrigerated/stored at room temperature (if < 25°C) for up to 6 weeks. Preferably administer oral solution with food as increases absorption. Strategies to improve tolerance and palatability of oral solution: coat mouth with peanut butter, dull taste buds with ice, follow dose with sweet foods. LPV/r has many drug-drug interactions. #	Ritonavir oral solution should be stored at room temperature. It's shelf-life is approximately 6 months. Strategies to improve tolerance and palatability of oral solution: coat mouth with peanut butter, dull taste buds with ice, follow dose with sweet foods. Each 100 mg packet of RTV powder should be mixed with a small amount of water or soft food and immediately ingested. RTV has many drug-drug interactions. #	ATV is used in combination with RTV which must be dosed separately as a co-formulation is not available. May cause unconjugated hyperbilirubinaemia resulting in jaundice, but this does not indicate hepatic toxicity and is not a reason to discontinue the drug unless it is worrying the patient. Consider drug-drug interactions. #	Iron supplements decrease DTG concentrations if taken together on an empty stomach. To prevent this, DTG and iron supplements can be taken at the same time if taken with food. It may be helpful to administer as a morning dose rather than an evening dose if insomnia occurs with evening dosing. DTG may raise creatinine levels by up to 15% without affecting renal function. Consider drug-drug interactions. #	ivided, Best given at bedtime to reduce CNS side-effects, especially during first 2 weeks. Consider drug-drug interactions. #
Can tablets be split/crushed if unable to swallow?	unable to swallow? Tablets: YES Limited data on FDC, preferably swallow whole or use individual drugs.		Tablets and FDC: <b>YES</b> Capsules: <b>YES</b> . Open and add to a small amount of soft food/liquid and ingest immediately.	Data is lacking: preferably swallow whole or use individual drugs.	Tablets: NO	Must be swallowed whole and not divided, crushed or chewed.	Capsules: NO Must be swallowed whole and not divided, crushed or chewed.	Tablet: <b>YES</b> Data on crushing FDC tablet is lacking: swallow whole or use individual drugs.	Tablets: NO  Must be swallowed whole and not divided, crushed or chewed. Capsules: YES. Open and add to small amount
Formulations (as used in dosing chart)	Oral solution: 20 mg/ml Tablets: 60 mg, 300 mg FDC tablet: ABC/3TC 600/300 mg	Oral solution: 10 mg/ml Tablets: 150 mg; FDC tablets: ABC/3TC 600/300 mg, TLD 300/300/50 mg	Oral solution: 10 mg/ml Tablets: 100 mg, 300 mg Capsules: 100 mg FDC tablet: AZT/3TC 300/150 mg	Tablets: 300 mg FDC tablets: TDF/FTC 300/200 mg, TEE 300/200/600 mg, TDF/3TC/EFV 300/300/600 mg, TLD 300/300/50 mg	Oral solution: 80/20 mg/ml Tablets: 200/50 mg, 100/25 mg	Oral solution: 80 mg/ml Oral powder: 100 mg/packet Tablets: 100 mg	Capsules: 150 mg, 200 mg	Tablets: 50 mg FDC tablet: TLD 300/300/50 mg	Capsules: 50 mg, 200 mg Tablets: 50 mg, 200 mg, 600 mg FDC tablet: TEE 300/200/600 mg
ARV Drug	Abacavir (ABC)	Lamivudine (3TC)	Zidovudine (AZT)	Tenofovir (TDF)	Lopinavir/ritonavir (LPV/r)	Ritonavir (RTV)	Atazanavir (ATV)	Dolutegravir (DTG)	Efavirenz (EFV)

FDC = fixed dose combination; eGFR = estimated glomerular filtration rate; GIT = gastrointestinal trad; TEE = Tenofovir/Emtricitabine/Efavirenz; TLD = Tenofovir/Lamivudine/Dolutegravir;

<sup>&</sup>quot; EML-Antiretroviral interactions table (http://www.mic.uct.ac.za) OR www.hiv-druginteractions.org/checker OR the Liverpool HIV iChart application for smart phones, or any of the helplines: National HIV and TB Health Care Worker Hotline: 0800 212 506 or Right to Care Paediatric and Adolescent HIV Helpline: 082 352 6642 and KZN Paediatric Hotline: 0800 006 603



### **Adverse Drug Reactions**

Surveillance of all adverse drug reactions (ADRs) is fundamental. Active surveillance, especially amongst pregnant women choosing to take DTG, has become imperative. Healthcare professionals and consumers in South Africa are urged to report any ADRs to the National Adverse Drug Event Monitoring Centre at (021) 447 1618, or SAHPRA pharmacovigilance office at (012) 395 9133/8197/8155 or NDoH Pharmacovigilance Centre for Public Health Programmes at npc@health.gov.za / (012) 395 9506 using the ADR reporting form.

### **Drug Stock-outs**

To report drug stock-outs, or for assistance with drug stock-outs, please contact Stop Stockouts: SMS/please call me/WhatsApp (084) 855-7867 Email: reports@stockouts.org

### **Resources for Clinical Management and Drug Interactions**

National HIV & TB Health Care Worker Hotline: 0800 212506 Email pha-mic@uct.ac.za SMS/please call me/WhatsApp (071) 840-1572

Right to Care Paediatric and Adolescent HIV Helpline (082) 352-6642 Right to Care Adult HIV Helpline (082) 957-6698 Both Right to Care Helplines can be contacted via call/ SMS/please call me/WhatsApp

**KZN Paediatric Hotline:** 0800 006 603

### Disclaimer:

The information presented in these guidelines conforms to the current medical, nursing and pharmaceutical practice.

Contributors and editors cannot be held responsible for errors, individual responses to medicines, and other consequences.

Graphics provided by www.Freepik.com



3TC Lamivudine ABC Abacavir

ALT Alanine transaminase
ANC Antenatal Care
APC Adult Primary Care
ART Antiretroviral therapy

ARV Antiretroviral ATV/r Atazanavir/ritonavir

AZT Zidovudine bd Twice daily BMI Body mass index

CCMDD Central Chronic Medicines Dispensing and Distribution

CM Cryptococcal meningitis CNS Central nervous system

CPT Cotrimoxazole preventive therapy

CrAg Cryptococcal Antigen
CVS Cardiovascular

DILI Drug-induced liver injury

DR Drug-resistant
DS Drug-sensitive
DTG Dolutegravir

eGFR Estimated glomerular filtration rate

EFV Efavirenz

FDC Fixed-dose combination

Hb Haemoglobin

HBsAg Hepatitis B surface antigen

HBV Hepatitis B virus

InSTI Integrase strand transfer inhibitor

IRIS Immune reconstitution inflammatory syndrome

IUCD Intrauterine contraceptive device

LPV/r Lopinavir/ritonavir

MTCT Mother-to-child transmission MUAC Mid-upper arm circumference

NA Not applicable

NCDs Non-communicable diseases

NNRTI Non-nucleoside reverse transcriptase inhibitor
NRTI Nucleoside reverse transcriptase inhibitor

NTDs Neural tube defects

NVP Nevirapine od Once daily

OI Opportunistic infection

PCR Polymerase chain reaction test for HIV
PHC EML Primary Health Care Essential Medicines List

PI Protease inhibitor
PLHIV People living with HIV
sCR Serum creatinine

STIs Sexually transmitted infections

TB Tuberculosis

TDF Tenofovir disoproxil fumarate
TEE Tenofovir + emtricitabine + efavirenz
TLD Tenofovir + lamivudine + dolutegravir
TLE Tenofovir + lamivudine + efavirenz

TPT TB preventive treatment

VL Viral load

WHO World Health Organisation
WOCP Women of childbearing potential

019 ART Clinical Guidelines

23





Civitas Building, 222 Thabo Sehume St, CBD, Pretoria, 0001

012 395 8000

http://www.health.gov.za/